


## Can private credit maintain momentum?



Private lenders played a central role in fueling growth and innovation in recent years. Can they successfully navigate a more challenging market environment?

## **Executive summary.**

## Once a relatively niche corner of the financial landscape, the private credit market blossomed into a dynamic and vital hub of activity in recent years.

Attracting diverse investors and new players, it morphed into a diverse ecosystem serving new borrowers in a dazzling array of sectors. Favorable regulation and a "Goldilocks economy" propelled private credit forward to this point. Will it be able to sustain its momentum, or will growth be undermined by competition, higher interest rates, and the threat of inflation?

Our view is that these amount to light crosswinds, buffeting the industry but not hindering overall progress. Having established itself as an attractive alternative to both investors and borrowers, private credit will keep growing, albeit at a slower pace. Challenges remain. Facing a riskier environment, investors are demanding more transparency and flexibility from their managers. Customization makes scaling operations difficult for managers. Competition may ultimately pressure spreads and margins. Complacency could spell trouble, and forward-thinking lenders are treating these challenges as opportunities to adapt.

## "Everything old is new again."

- Jonathan Swift

## The big bang.

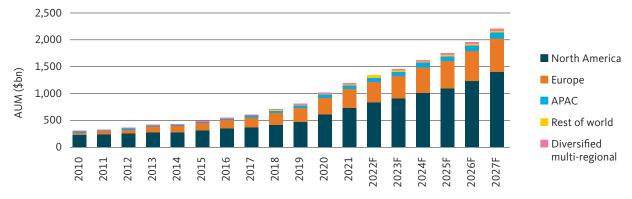
## It could be argued that private loans are the oldest type of financial transaction on earth, perhaps even predating our species.

Despite that pedigree, private credit lived in the shadow of bank loans and publicly traded debt until very recently. A shock to the system was needed to upset the status quo, and the global financial crisis delivered in late 2007. Since that debacle, private credit has grown at an unprecedented pace and established itself as a prominent asset class serving a wide range of investors. Stepping in to replace banks as sources of funding for small and mid-sized enterprises, private lenders initially relied almost exclusively on institutional capital. Both borrowers and investors have multiplied and diversified since then.

The sudden retreat of risk-averse banks makes the growth trajectory of private credit no less remarkable. New regulatory guardrails meant banks could not lend as much and public debt was subject to new minimums. These developments created a vacuum around transactions involving smaller growthoriented businesses—a vacuum that private credit firms were happy to fill.

The low-interest environment added fuel, causing institutional investors and wealthy individuals to intensify their search for higher yields away from traditional bond markets. Spreads have typically been attractive. Since its inception in September 2004, the Cliffwater Direct Lending Index has delivered annualized total returns of 9.37% through mid-2023.<sup>1</sup> With the recent memory of asset values collapsing in lockstep, many investors are also keen on more effective portfolio diversification. According to Preqin, diversification is the top reason for investing in private credit.

Compounding this growth was the role of private credit in financing mergers and acquisitions, particularly as private equity firms put unprecedented sums to work. After growing at more than 10% a year, private credit is now a \$1.5 trillion global market.<sup>2</sup> While the United States accounts for two-thirds of assets under management, the European market is also growing steadily. Asia represents significant untapped potential.



## Figure 1. Strong and steady asset growth

Source: Pregin Pro. Data as of May 2023.

<sup>&</sup>lt;sup>1</sup> Nesbitt, Stephen, et al., "2023 Q2 Report on U.S. Direct Lending," Cliffwater, 2023.

<sup>&</sup>lt;sup>2</sup> "Five Key Trends in the Current Private Credit Market," Dechert LLP, June 3, 2023

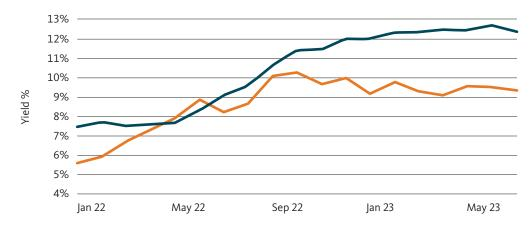
## **Moving beyond institutional**

One noteworthy aspect of private credit's growth trajectory is the fact that dry powder is being deployed far more rapidly than other alternative asset classes. According to Preqin, the industry's collective cash reserves were reduced by 32.1% of total AUM at the start of 2021 to 30.3% by the third quarter of 2022, even as total assets grew by \$194.8 billion.<sup>3</sup> This trend underscores the breadth and depth of enthusiasm for private credit.

Contributing to this demand is the growing diversity of investors. While institutional investors remain the dominant force, individual investors and their advisors have joined the fray. This diversification of capital sources is reshaping the business, impacting deal origination, underwriting practices, and risk management strategies. The attraction is obvious: direct loans have been yielding 300 basis points more than publicly traded instruments in recent months (Figure 2).

Traditionally, institutional investors such as retirement plans allocated capital to partnership vehicles managed by specialist lenders. High minimum commitments were accompanied by management and incentive fees. Business development companies (BDCs) now offer access to smaller investors. SEC oversight and attractive dividend yields attract retail investors and their advisors, but price volatility can be high for exchange-traded BDCs, and average fees can total 4.75% of net assets.<sup>4</sup> Interval funds are an even more recent innovation, further expanding access to private credit by increasing liquidity on a contractual basis.

Further retail participation is inevitable. Direct lending platforms and peer-to-peer models have already emerged, offering alternative channels for both borrowers and investors. While still a relatively small niche, these mirror similar developments in the private equity market and can be viewed as a sign of things to come.



## Figure 2. Direct loans yielding 300 basis points more than public markets



JPM Loan Index YTM\*

\*YTM include OID. YTM = Yield to Maturity OID = Original Issue Date

Source: J.P. Morgan; data as of July 31, 2023. \*YTM includes original issue discount (OID). At issuance, private credit deals are issued at a discount to par value, which represents a fee paid from the lender to the issuer

<sup>&</sup>lt;sup>3</sup> McGrath, Charles et al., "Alternatives in North America 2023," Preqin, May 2023.

<sup>&</sup>lt;sup>4</sup> Swedroe, Larry, "Private Direct Lending Offers Attractive Yields," VettaFi Advisor Perspectives, May 2, 2022.

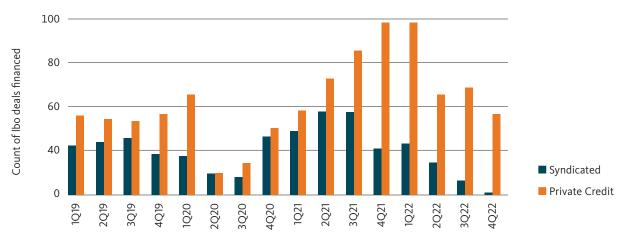
## Wider scope and deeper relationships.

## Finding that banks cannot readily provide credit solutions tailored to their needs, a growing assortment of borrowers is also turning to private lenders.

Corporations and management teams account for a growing slice of the market. Technology startups seeking expansion capital, real estate developers requiring project financing, and healthcare companies looking for specialized loans are all examples of the industry's expanding reach. The rise of niche borrowers has expanded the array of lending opportunities and added a layer of complexity to investment decisions.

De-risking by banks also means private credit now serves large corporate borrowers in addition to the small and medium-sized businesses that were the core client base after the global financial crisis. Larger borrowers also appreciate the flexibility of private credit transactions that are also less subject to the whims of public market investors. Some borrowers are even willing to pay a premium for the certainty, simplicity, and discretion that can be expected from private transactions, especially when "the timeline for issuance is cut from months to weeks."<sup>5</sup>

All these factors help facilitate long-term relationships, streamlining loan administration in a way that is attractive to all parties. This is particularly true in the case of acquisitions led by private equity investors, which are increasingly dependent on private credit as a source of funding (Figure 3).



## Figure 3. Private credit funding most deals

Source: Data as of December 31, 2022. Morningstar, Pitchbook - Leveraged Commentary & Data (LCD). Private Credit count is based on deals tracked by LCD News.

<sup>5</sup> Global Investment Strategy Team, "Can private credit continue to outperform?" J.P. Morgan Private Bank, September 1, 2023.

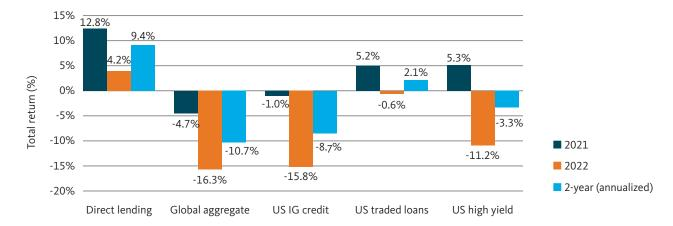
## **Economic crosswinds**

Private credit's surge in popularity came about when interest rates hovered at or near zero. With no immediate prospects for a return to that era, what happens now? Most private loans use floating rates, meaning that a rising rate environment generally benefits lenders. As Preqin points out, "The current macroeconomic environment has favored private debt. While economic growth has slowed, rising interest rates are supportive of floating rate-focused assets ... as higher base rates should translate into better returns."<sup>6</sup> Superior returns during volatile markets highlight the resilience of private credit as an asset class (Figure 4).

Borrowers are less sanguine about higher interest rates. Those in cyclical sectors can find themselves under tremendous stress, and the risk of default goes up among businesses forced to absorb higher costs due to inflation.<sup>7</sup> Default risk is higher for older loans dating back to the ultralow-rate environment, but newer loans are less likely to be subject to sudden shifts in the rate environment.

Interest rate hikes also mean less appetite for highly leveraged deals, but private lenders are adapting, even as capital structures shift in response to interest rate risk. The private credit market features a diverse set of participants, each with unique roles and strategies. Traditional asset managers, private equity firms, and specialized lenders all play pivotal roles. This has been increasingly important as market conditions cause some lenders to reduce their exposure to individual deals.

According to Macquarie, "Due to building economic headwinds and general uncertainty in the markets, some private credit funds have reduced their position size in debt facilities to account for the riskier climate, but the sector has shown adaptability in assembling larger direct lender groups to sustain heftier unitranche financing. This is likely to continue in 2023, although deal values may be slightly lower than the highs of 2021 and 2022."<sup>8</sup>



#### Figure 4. Enviable performance in very different market environments

Source: Data as of December 31, 2022, unless otherwise noted. Morningstar, PitchBook for US Traded Loans represented by the Morningstar LSTA Leveraged Loan Index. Bloomberg Barclays Indices for the Global Aggregate, US High Yield, and US IG Credit. Cliffwater for Direct Lending represented by the Cliffwater Direct Lending Index (CDLI) through September 30, 2022; assumes 3Q22 total return of 1.82% repeats in 4Q22.

<sup>&</sup>lt;sup>6</sup> McGrath, Charles et al., "Alternatives in North America 2023," Preqin, May 2023.

<sup>&</sup>lt;sup>7</sup> Keenan, James, "Private Credit: Evolution and Opportunity in Direct Lending," BlackRock Alternatives, November 2022.

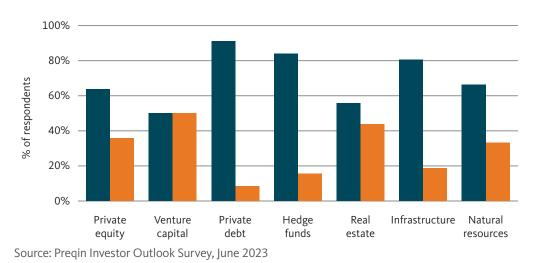
<sup>&</sup>lt;sup>8</sup> Eckermann, Bill, Ottersbach, Patrick, "2023 trends in private credit and direct lending," Macquarie, March 10, 2023.

## More, please

Some industry observers paint a picture of an overly exuberant market, but these claims ring hollow. In many cases, it is simply the source of funding that has changed. Borrowers are not significantly more leveraged.

Secular factors mean the long-term outlook for private credit is bright. Businesses need capital. Bank lending is inadequate. It is a vital source of funding for private equity managers sitting on large amounts of dry powder that they would like to put to work. Investors who can tolerate the lack of liquidity continue to be attracted to portfolio diversification, potential income streams, and outsize returns. Investors are so optimistic that they think private credit is more likely than any other alternative asset class to generate higher returns in the coming year (Figure 5).

This bullish sentiment translates to growing allocations. According to a Preqin survey, more than half of all institutional investors plan to increase their allocation to private credit over the next 12 months (Figure 5). Unlike other alternative assets, there were no plans to cut investments in private credit.<sup>9</sup>



### Figure 5. Investors are bullish on private credit ...

North America-based investors were asked: What are your return expectations in the coming year compared to the year before?

Will perform the same or better

Will perform worse

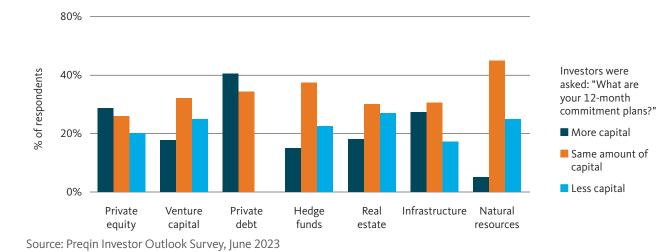


Figure 6. ... and targeting higher allocations

<sup>&</sup>lt;sup>9</sup> McGrath, Charles et al., "Alternatives in North America 2023," Preqin, May 2023.

## The future is now.

## Further growth is welcome news to managers, but it also obscures the challenges they face.

Their operating environment is changing at an accelerated rate, forcing lenders to evolve. Investors want increased transparency and may request more frequent valuations, preferably from independent third parties. Their tolerance of illiquidity may also diminish, fueling more trading of private credit secondaries. Compounding the difficulty of meeting these needs are the regulatory burdens that come with varying transaction structures and jurisdictions.

Adapting to these new realities while simultaneously fending off new competition from diversifying asset managers means private lenders cannot afford to be complacent. Private credit was already more complex than many other asset classes. A dizzying array of terms, covenants, and cash flows means a lot of bespoke arrangements and manual processing that are ripe for streamlining and automation. New niches such as sports, aviation, supply chain, and litigation finance all bring their own idiosyncrasies and nuances, meaning effective administration requires specialized expertise and tools. A less predictable economy amplifies the risks associated with this complexity.

As private credit managers and their expanding network of investors navigate a less benign economic landscape, thoughtfully designed processes and data flows become essential to effectively raising capital, sourcing deals, and structuring transactions. Managers are increasingly being asked to provide a level of service that was not traditionally offered. Investors are looking for more detailed data as part of a more comprehensive due diligence process. Greater transparency around risk exposures and ESG factors is becoming the norm. Scenario analysis might be requested.

Overwhelming at first glance, this shift presents an opportunity for managers who prefer to treat it as an opportunity. Competitive pressure comes at a time when the prospects and economics of the business are still very attractive. It also comes against a backdrop of rapid advances in data science and artificial intelligence. Private debt managers choosing to optimize their own teams, infrastructure, and operational processes could not have chosen a better time.

Having successfully built independent businesses, some will strike out on their own. Others will tap into a network of firms providing resources, expertise, and infrastructure to other private credit firms as well as the asset management industry at large. Forming partnerships with external organizations specializing in operational support and technology integration can have myriad benefits. Looking beyond potential cost savings, GPs that opt for a networked approach to growth are likely to find that it is more stable, compliant, and scalable, lowering distractions and allowing them to focus on generating superior returns for their investors as they navigate a more challenging market environment.

## About SEI.

## SEI (NASDAQ:SEIC) delivers technology and investment solutions that connect the financial services industry.

With capabilities across investment processing, operations, and asset management, SEI works with corporations, financial institutions and professionals, and ultra-high-net-worth families to help drive growth, make confident decisions, and protect futures. As of September 30, 2023, SEI manages, advises, or administers approximately \$1.3 trillion in assets.

#### For more information, visit seic.com.

#### **About SEI's Investment Managers business**

SEI's Investment Managers business supplies investment organizations of all types with advanced operating infrastructure they must have to evolve and compete in a landscape of escalating business challenges. SEI's awardwinning global operating platform provides investment managers and asset owners with customized and integrated capabilities across a wide range of investment vehicles, strategies, and jurisdictions. Our services enable users to gain scale and efficiency, keep pace with marketplace demands, and run their businesses more strategically. SEI partners with more than 550 traditional and alternative asset managers, as well as sovereign wealth funds and family offices, representing over \$40 trillion in assets, including 48 of the top 100 asset managers worldwide.\*

#### For more information, visit seic.com/ims.

#### **About ANZU Research**

ANZU Research delivers data-driven insights to leading organizations in the global financial services industry. Asset managers, fintech companies, service providers, and industry associations rely on ANZU's integrated research solution for strategic planning, product development, and content marketing. Founded in 2003 by Steven Unzicker, ANZU brings industry expertise and a passion for analytics to surveys designed to shed light on key trends shaping the competitive environment.

## For more information, visit anzuresearch.com.

\*Based on Pensions & Investments' Largest Money Managers 2022 ranking.

# Building brave futures

## **SEI locations**

## **United States**

#### Oaks, PA

1 Freedom Valley Drive P.O. Box 1100 Oaks, PA 19456 +1 610 676 1270

#### **New York, NY**

777 Third Avenue 26th Floor New York, NY 10017 +1 212 336 5300

## Ireland

Styne House Upper Hatch Street Dublin DO2 DY27 +353 1 638 2400

#### **United Kingdom**

1st Floor, Alphabeta 14-18 Finsbury Square London EC2A 1BR +44 (0)20 3810 7570

#### Luxembourg

53, Boulevard Royal L-2449 Luxembourg +352 27 00 2750



1 Freedom Valley Drive P.O. Box 1100 Oaks, PA 19456 610-676-1000

### seic.com

Information provided by SEI Investments Distribution Co.; SEI Institutional Transfer Agent, Inc; SEI Private Trust Company, a federally chartered limited purpose savings association; SEI Trust Company; SEI Investments Global Fund Services; SEI Global Services, Inc.; SEI Investments–Global Fund Services Limited; SEI Investments–Depositary and Custodial Services (Ireland) Limited; SEI Investments–Luxembourg S.A.; SEI Investments (Europe) Ltd and SEI Investments Global (Cayman) Limited, which are wholly owned subsidiaries of SEI Investments Company. The Investment Managers Business is an internal business unit of SEI Investments Company. This information is provided for education purposes only and is not intended to provide legal or investment advice. SEI does not claim responsibility for the accuracy or reliability of the data provided.

Sustainability guidelines may cause a manager to make or avoid certain investment decisions when it may be disadvantageous to do so. This means that these investments may underperform other similar investments that do not consider sustainability guidelines when making investment decisions. There can be no assurance goals will be met. If a product or strategy is subject to certain sustainable investment criteria it may avoid purchasing certain securities when it is otherwise economically advantageous to purchase those securities, or may sell certain securities when it is otherwise economically advantageous to hold those securities. Sustainability is not uniformly defined and scores and ratings may vary across providers.